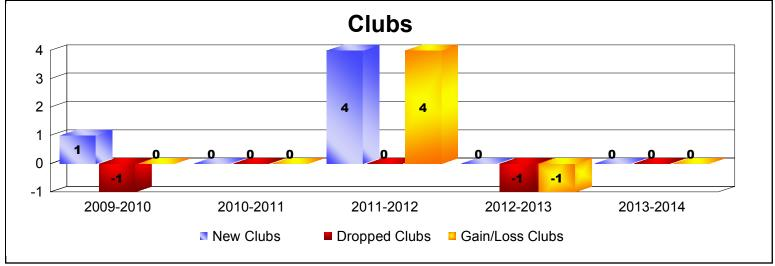
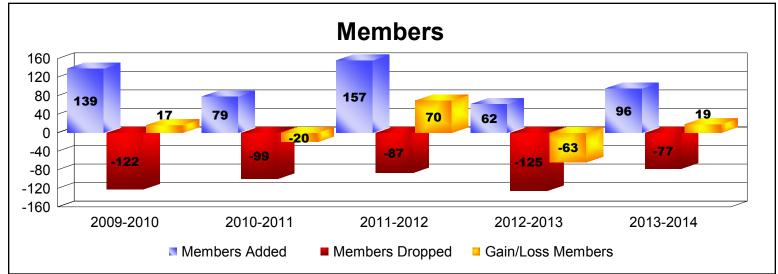
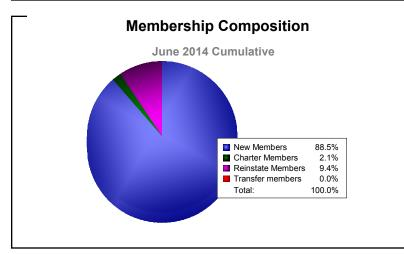
District S 1

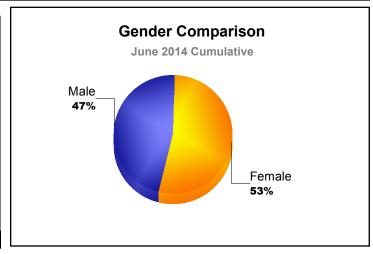
As of June 2014 Cumulative

Year	New Clubs	Dropped Clubs	Gain/ Loss Clubs	New Members	Charter Members	Reinstate Members	Transfer Members	Total Member Added	Total Members Dropped	Gain/ Loss Members
2009-2010	1	-1	0	92	32	13	2	139	-122	17
2010-2011	0	0	0	52	0	26	1	79	-99	-20
2011-2012	4	0	4	40	107	8	2	157	-87	70
2012-2013	0	-1	-1	56	0	5	1	62	-125	-63
2013-2014	0	0	0	85	2	9	0	96	-77	19
Average	1	0	1	65	28	12	1	107	-102	5









MBR0065 Page 1 of 1 9/2/2014 12:32:42PM